EXHIBIT G



T: 858-674-8100 F: 858-674-8262 12220 World Trade Dr. San Diego, CA 92128 pulseelectronics.com

February 3, 2017

Mr. Gary Chen Chairman & CEO UDE Corporation 8F-1, No. 58, Tongde 11th St., Taoyuan Dist. Taoyuan City 33071 Taiwan

Re:

Pulse ICM and Related Intellectual Property

Dear Mr. Chen:

Thank you for your letter dated October 27, 2016 in response to my previous October 14, 2016 correspondence. Based thereon, our team has conducted additional investigation into UDE's Integrated Connector Module (ICM) product line being sold, offered for sale, or otherwise introduced into the United States, including particularly your 1G and 10G multi-port ICM products.

Listed below are some of Pulse's U.S. Patents identified as being relevant to one or more of the above named UDE products. We have also provided exemplary claim charts herewith to illustrate the applicability of selected ones of these patents to the respective UDE products.

Technology	U.S. Patent No.	Title	Claim chart
ICM	6,773,302	Advanced microelectronic connector assembly and method of manufacturing	Х
	7,959,473*	Universal connector assembly and method of manufacturing	Х
	9,178,318	Shielded integrated connector modules and assemblies and methods of manufacturing the same	Х
Molded insert base	6,593,840**	Electronic packaging device with insertable leads and method of manufacturing	X

^{*} See also U.S. Patent Nos. 7,786,009; 8,206,183; 8,480,440; and 8,882,546

At Paragraph 1) of your letter, you state:

"All patents UDE obtained/pending can be easily found thru {sic} Patent & Trademark office at each country we applied, that supports UDE doesn't infringe one or more claims of the following Pulse US patents..."

^{**} See also U.S. Patent No. 6,912,781



T: 858-674-8100 F: 858-674-8262 12220 World Trade Dr. San Diego, CA 92128 pulseelectronics.com

We note that, under U.S. law:

- (i) the filing or existence of a patent application (or patent stemming therefrom) provides no right for UDE to make, use, sell, or have made its products within the U.S.; at best, it merely provides UDE with the ability to exclude others from such activity, for products infringing the issued claims; and
- (ii) only <u>one</u> valid claim of a patent need be infringed for liability to exist; hence, your claim that "UDE doesn't infringe one or more claims" is not exculpatory of UDE's behavior.

Also, per Paragraph 2) of your letter, we note that:

- (i) the alleged prior art you cite in your letter is at best cumulative to that already cited in the relevant file histories (see e.g., U.S. Patent No. 6,761,595 to Zheng, et al, and U.S. Publication No. 20030022553 to Chen et al cited in several of the patents listed above), and hence there is already a presumption of validity of many of the Pulse claims over these references; and
- (ii) several new patents have been added to the list (above), which are also highly distinguishable over the foregoing references (see e.g., 6,773,302, as it relates to UDE's 1G products).

We look forward to your prompt response in regards to this matter, including specific actions UDE plans on taking in order to address the violations of Pulse's intellectual property above.

If you have any questions or wish to discuss this matter directly, please do not hesitate to contact me.

Sincerely,

William Malherbe

GM Network Access BU

Pulse Electronics

San Diego CA USA

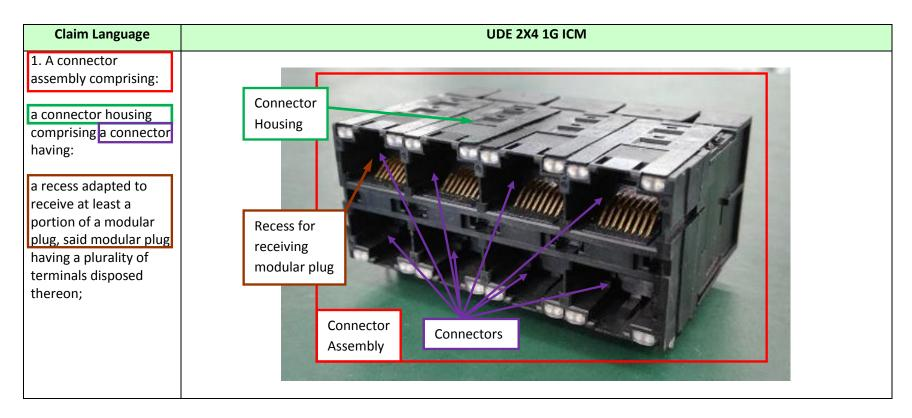
Mobile US 951 440 1350

wmalherbe@pulseelectronics.com


December 8, 2016




December 8, 2016




December 8, 2016



December 8, 2016



December 8, 2016




December 8, 2016

Claim Language	UDE 2X4 1G ICM
a plurality of first conductors disposed at least partly within said recess, said first conductors being configured to form an electrical contact with respective ones of said terminals when said modular plug is received within said recess, and form an electrical pathway between said first conductors and said at least one substrate; and Conductors	sed the

December 8, 2016

Claim Language	UDE 2X4 1G ICM	
	Electrical pathways formed between conductors and substrate (FCC leads mate directly to PCB)	

December 8, 2016



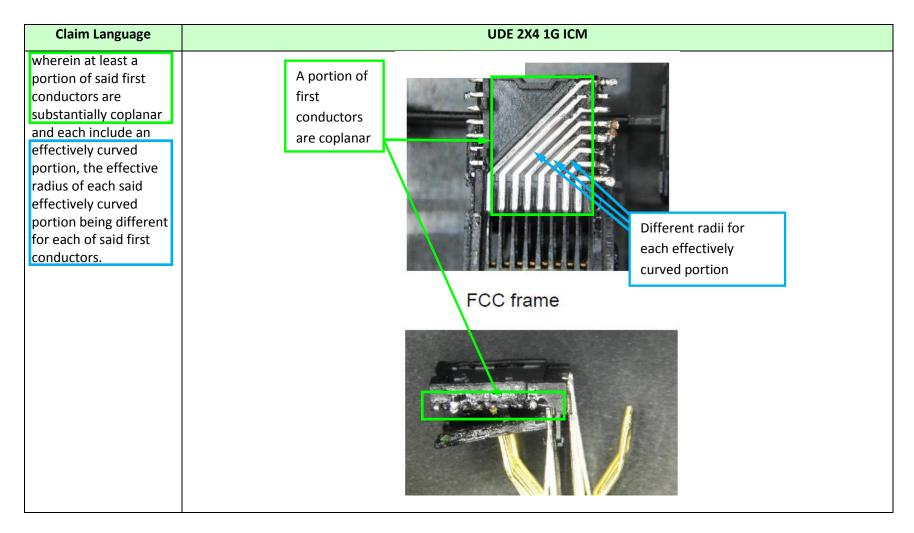
December 8, 2016

Claim Language	UDE 2X4 1G ICM
a plurality of second conductors, at least one of said second conductors being in electrical communication with said at least one electrically conductive pathway of said at least one substrate;	Electrically conductive pathway A second conductor in electrical communication with electrically conductive pathway Second conductors


December 8, 2016

Claim Language	UDE 2X4 1G ICM
	Second conductors

December 8, 2016



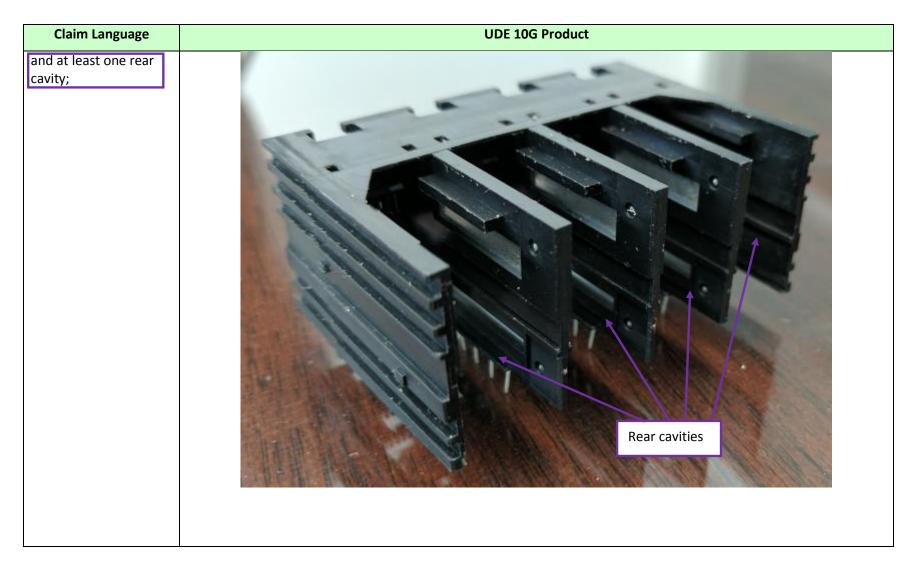
December 8, 2016



December 8, 2016

Claim Language	UDE 10G Product
A connector assembly comprising: a connector housing comprising a plurality of plug-receiving recesses	Connector housing with plurality of plug-receiving recesses


December 8, 2016




December 8, 2016

Claim Language	UDE 10G Product
a plurality of terminal insert assemblies each comprised of a substantially mirror imaged pair of terminal inserts	Terminal insert assembly (1 of 4) having substantially mirror imaged pair of terminal inserts

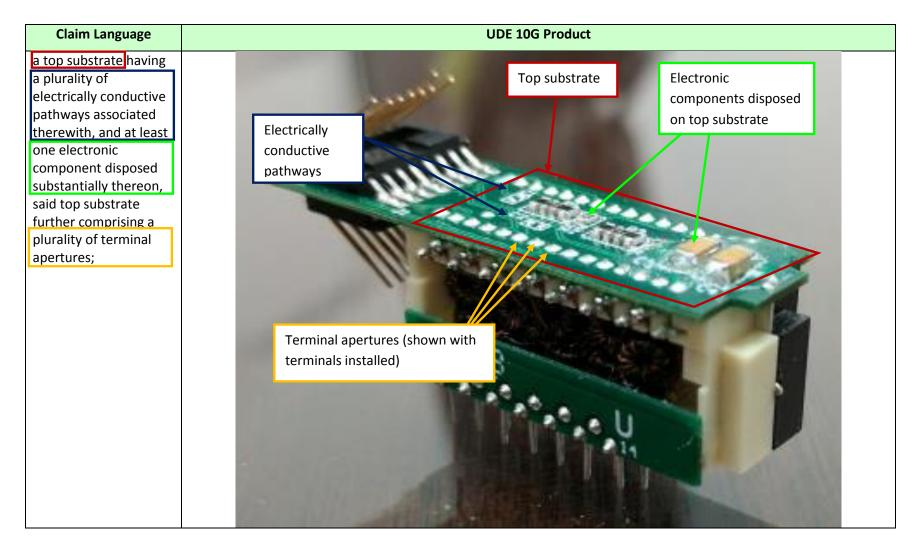
December 8, 2016




December 8, 2016




December 8, 2016




December 8, 2016



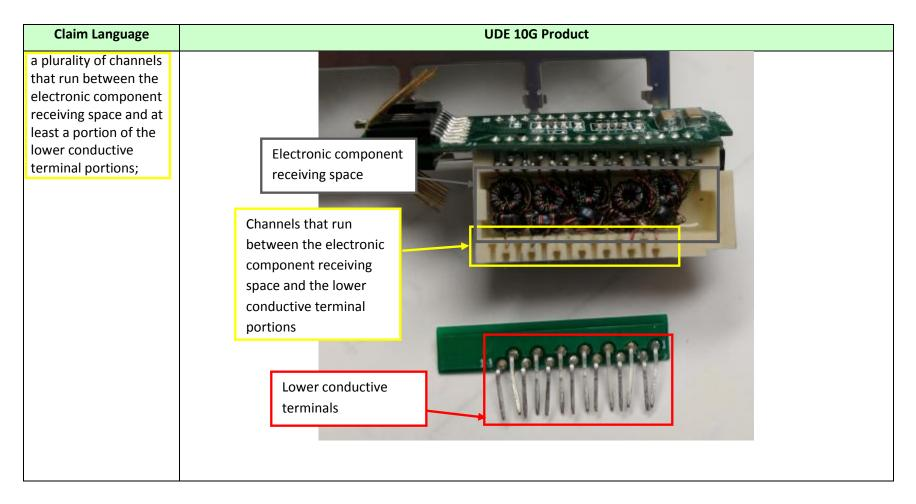
December 8, 2016




December 8, 2016




December 8, 2016



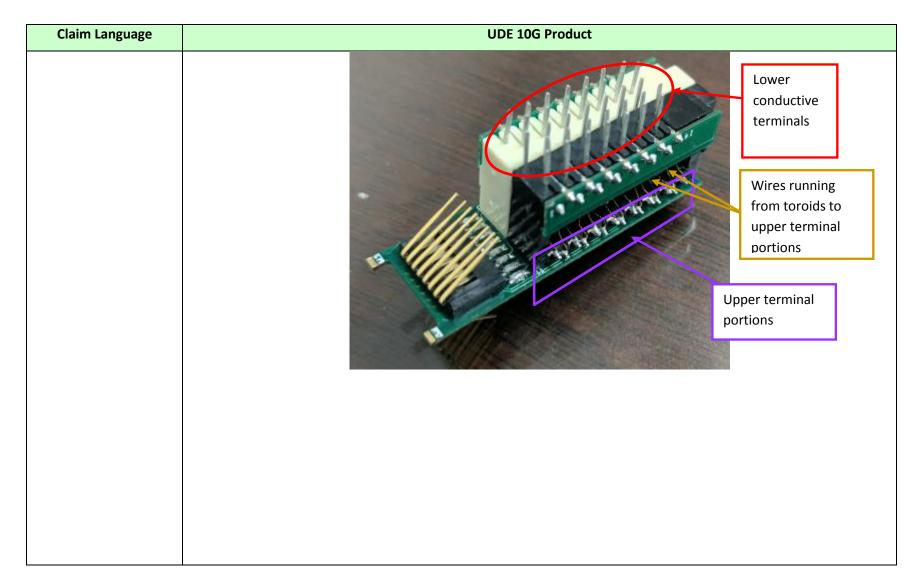
December 8, 2016



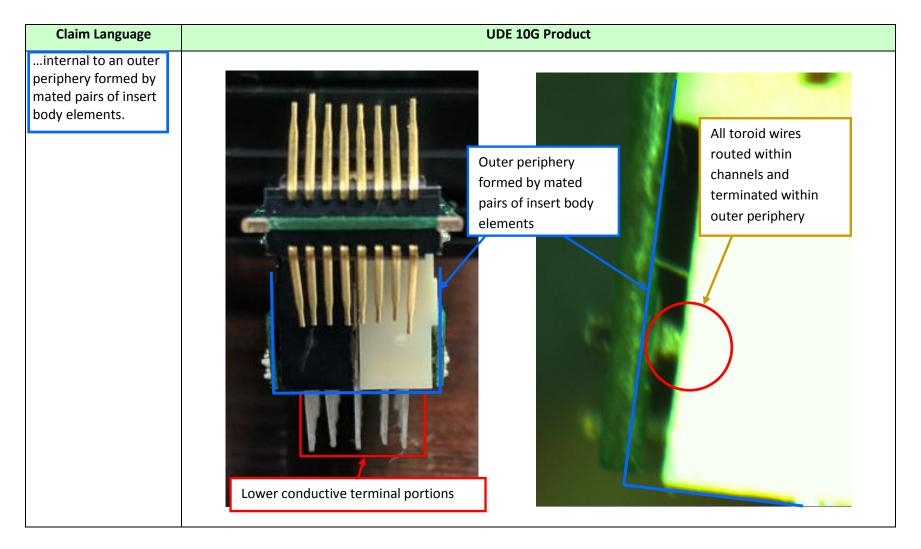
December 8, 2016




December 8, 2016



December 8, 2016



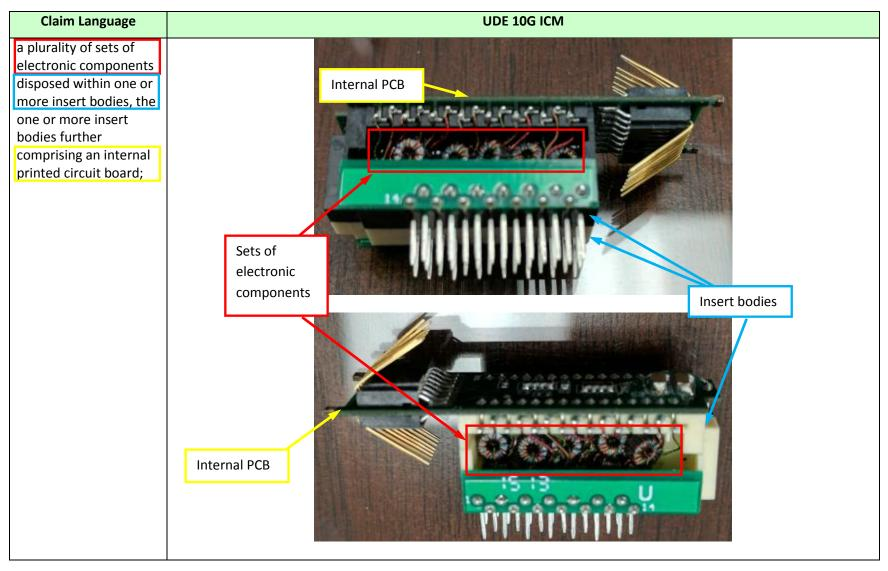
December 8, 2016



December 8, 2016

Claim Language	UDE 10G ICM
14. An integrated connector module, comprising: a connector housing comprising a plurality of connector ports arranged in a row-and-column fashion;	ICM housing with plurality of plugreceiving ports in rows/columns

December 8, 2016



December 8, 2016

U.S. Patent No. 9,178,318 (Claim 1) vs. Exemplary UDE 2x4 10G ICM

UDE 10G ICM Claim Language a plurality of electromagnetic EMI shields (front interference (EMI) and back pieces that shields configured to comprise "body provide electrical shield") that provide isolation for the plurality of sets of electrical isolation for electronic components; each set of electronic components associated with each set of insert bodies Other EMI shields of the "plurality" (i.e., shield between the two insert bodies of each insert assembly)

December 8, 2016

U.S. Patent No. 9,178,318 (Claim 1) vs. Exemplary UDE 2x4 10G ICM

Claim Language

the plurality of EMI shields further comprising a body shield ...


that interfaces with the internal printed circuit board at least at a back portion of the internal printed circuit board...

to improve electrical isolation for the plurality of sets of electronic components; and


UDE 10G ICM

Back portion of internal PCB with solder connection from ground plane to internal (insert body) shield External body shield (vertical back face of rear portion) electrically interfaces with internal PCB via rearward projecting tab of insert body internal metallic shield

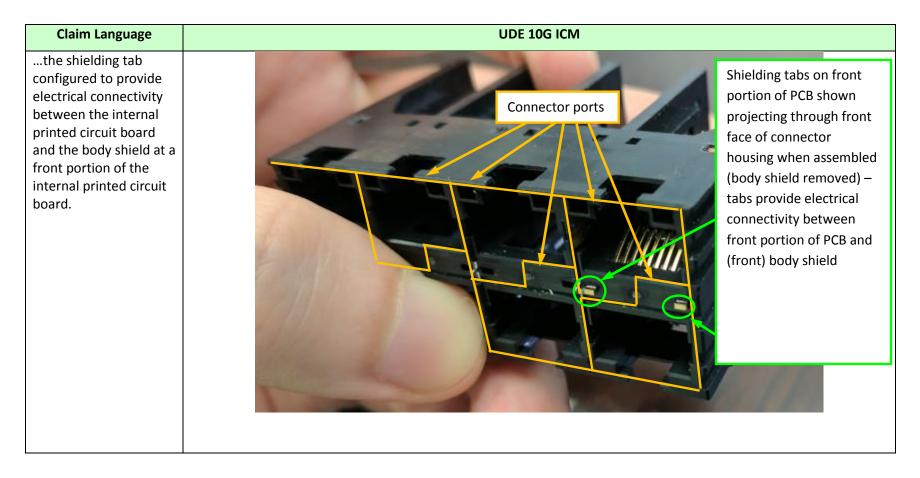
Electrical connection of external body shield and internal PCB ground plane and insert body internal shield improves electrical isolation for the electronic components of the insert




December 8, 2016




December 8, 2016




December 8, 2016




December 8, 2016




December 8, 2016



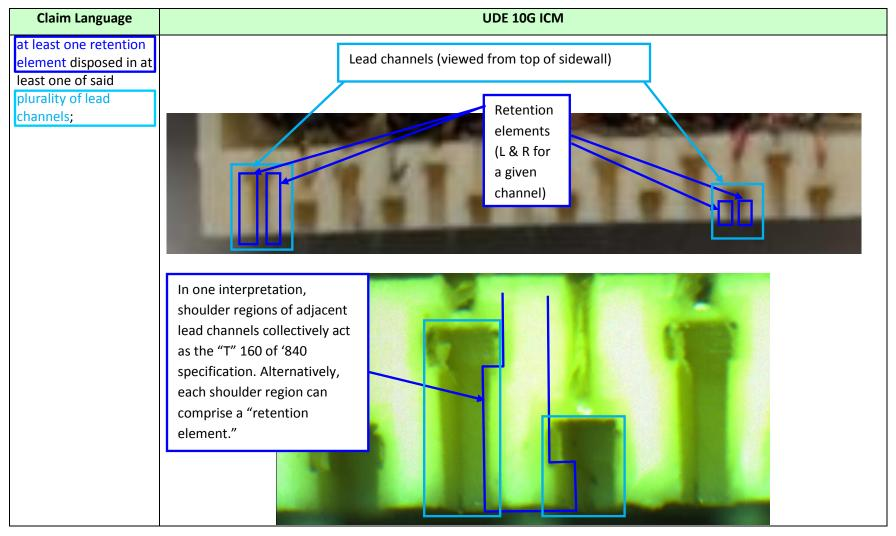
December 8, 2016



December 8, 2016



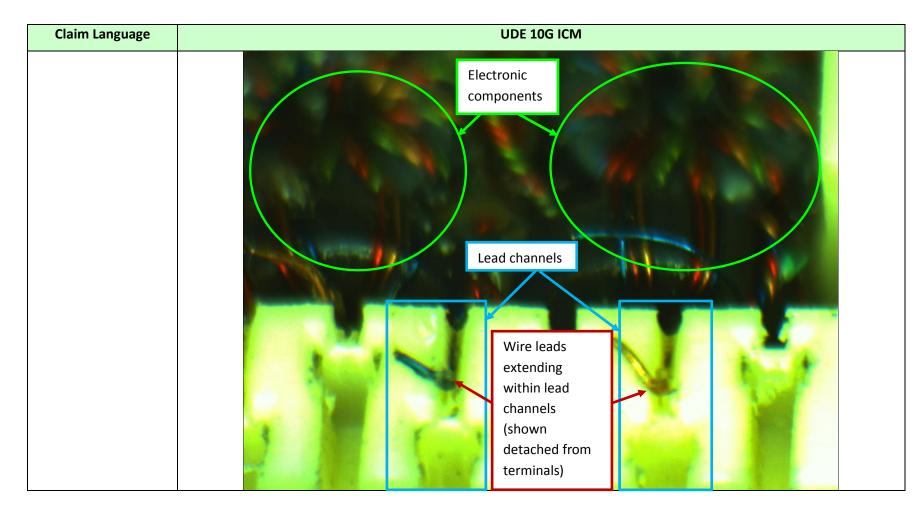
December 8, 2016




December 8, 2016

Claim Language	UDE 10G ICM
at least one electronic component disposed in said at least one recess, said electronic component having a plurality of wire leads, at least one of said plurality of wire leads extending within at least one of said plurality of lead channels;	Electronic components Recess Lead channels


December 8, 2016



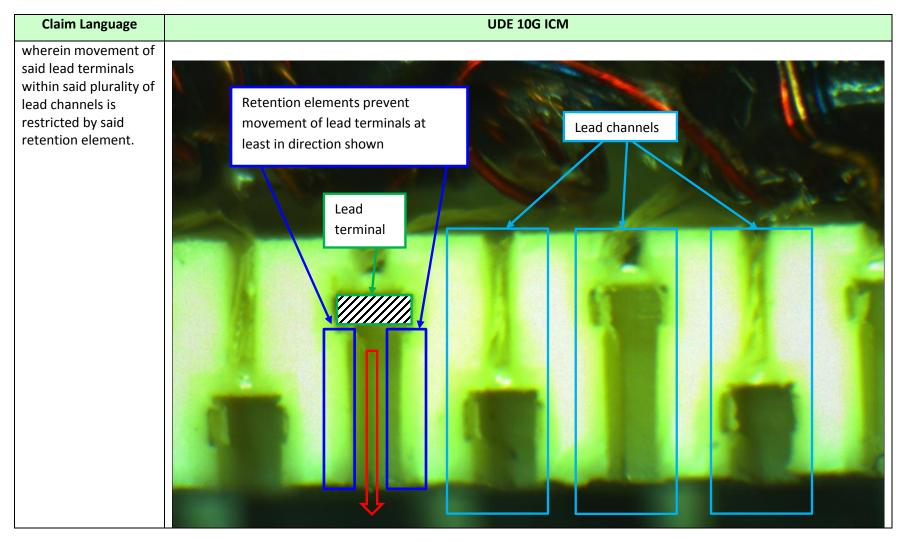
December 8, 2016



December 8, 2016



December 8, 2016



December 8, 2016

